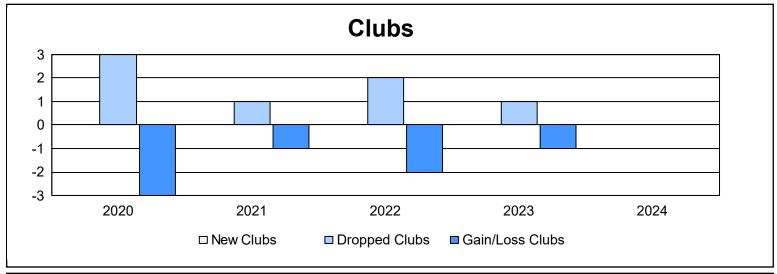
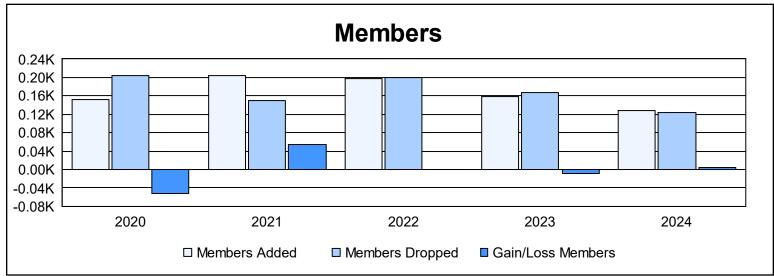
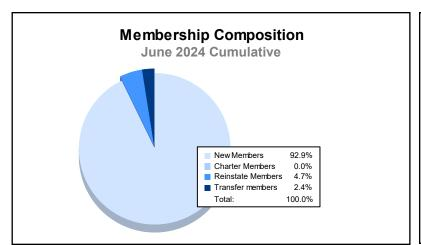
District 60 A

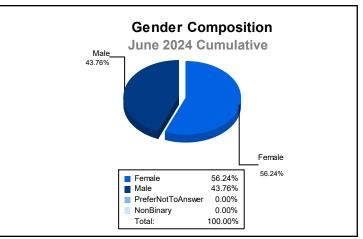
As of June 2024 Cumulative

Year	New Clubs	Dropped Clubs	Gain/ Loss Clubs	New Members	Charter Members	Reinstate Members	Transfer Members	Total Member Added	Total Members Dropped	Gain/ Loss Members
2019-2020	0	3	-3	127	1	5	19	152	205	-53
2020-2021	0	1	-1	161	12	21	10	204	150	54
2021-2022	0	2	-2	167	2	27	2	198	199	-1
2022-2023	0	1	-1	152	1	4	1	158	167	-9
2023-2024	0	0	0	118	0	6	3	127	123	4
Average	0	1	-1	145	3	13	7	168	169	-1









MBR0065 Page 2 of 2 8/14/2024 5:23:08PM